





NCB-H Series

Combi-boilers

Ratings & Specifications

			Model		
	NCB-190/060H	NCB-190/080H	NCB-240/110H	NCB-240/130H	NCB-250/150H
		P	roduct Approva	ls	
CSA	Yes	Yes	Yes	Yes	Yes
SCAQMD 1146.2 (NOx, <20 ppm)	Yes	Yes	Yes	Yes	Yes
Low lead (<0.25%, DHW only)	Yes	Yes	Yes	Yes	Yes
ASME	Yes "H" stamp	Yes "H" stamp	Yes "H" stamp	Yes "H" stamp	Yes "H" stamp
AHRI Number	205661696	205661697	205400817	205400818	205400819
Energy Star	Yes	Yes	Yes	Yes	Yes
	Space Heating Ratings				
AFUE, %	95.0	95.0	95.0	95.0	95.0
Heating Capacity, MBH	56	74	102	120	138

Applications

	Air Handler	Closed Loop Hydronic Heating Systems	
For NCB-H technical drawings of specific installations and requirements please visit NavienInc con			

Heating Input Ranges

Model	Heating (BTU/H)	DHW (BTU/H)
NCB-190/060H	11,000-60,000	10.700-160.000
NCB-190/080H	11,000-80,000	10,700-160,000
NCB-240/110H	13,000-110,000	13.300-199.900
NCB-240/130H	13,000-130,000	15,500-199,900
NCB-250/150H	14,000-150,000	14,000-210,000

Temperature Range Settings

Item		Temperature Range °F (°C)	Remarks
Space	Supply	77-185 (25-85)	Actual supply and return temperatures vary
Heating	Return	68-158 (20-70)	depending on the selected outdoor reset curve.
DHW		86-140 (30-60)	

Warranty

Туре	Residential Single Family Use Only		
Heat exchanger	10 year		
Parts*	5 year		
Labor	1 year		

*Includes DHW flat plate HX.

Product Features







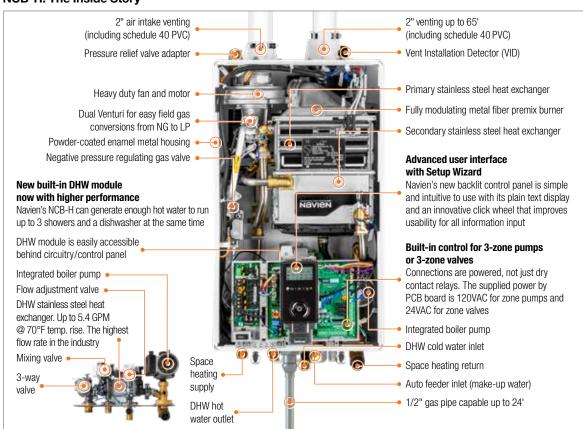








NCB-H: The Inside Story

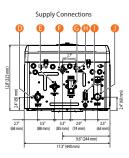


Dimensions

Overhead View

Front View





		Connection Size
A	Pressure Relief Valve Adapter	Φ 3/4"
B	Air Intake	Φ2"
(Exhaust	Φ2"
0	Heating Supply	Ф1"
•	DHW Hot Water Outlet	Φ 3/4"
•	Gas Supply Inlet	Φ 3/4"
G	DHW Cold Water Inlet	Φ 3/4"
•	Auto Feeder Inlet (Make-up Wate	r) Φ 1/2"
0	Condensate Outlet	Φ 1/2"
0	Heating Return	Ф1"

Ratings & Specifications

Model	Navien Condensing Boile			er Space Heating Ratings			Other Specifications	
Number ¹	Heating Input (BTU/H)		eating Input (BTU/H) Heating Capacity ² Net AHRI Rating	Net AHRI Rating	AFUE ²	Water	Water Connection Size	
	Min	Max	(BTU/H)	Water ³ (BTU/H)	(%)	Pressure	(Supply, Return)	
NCB-190/060H	11,000	60,000	56,000	49,000		95.0 12-30 psi 1" NPT		
NCB-190/080H	11,000	80,000	74,000	64,000				
NCB-240/110H	13,000	110,000	102,000	89,000	95.0		1" NPT	
NCB-240/130H	13,000	130,000	120,000	104,000				
NCB-250/150H	14,000	150,000	138,000	120,000				

¹ Ratings are the same for natural gas models converted to propane use.

³ The net AHRI water ratings shown are based on a piping and pickup allowance of 1.15. Consult Navien before selecting a boiler for installations having unusual piping and pickup requirements, such as intermittent system operation, extensive piping systems, etc.

Navien Condensing Boiler Domestic Hot Water Ratings			Other Domestic Hot Water Specifications				
Model	Input Ratings (BTU/H)		Water Pressure	ssure Minimum Flow Rate	Flow Rate 45°F (25°C)	DHW Connection Size	
Number	Min	Max	PSI	GPM (L/m)	Temp Rise GPM (L/m)	Supply	Return
NCB-190/060H	10.700	0,700 160,000			6.4 (24.2)		
NCB-190/080H	10,700						
NCB-240/110H	10 000	100.000	15-150	0.5 (1.9)	70 (20 0)	3/4" NPT	3/4" NPT
NCB-240/130H	13,300	199,900		(1.9)	7.9 (30.0)	INFI	INFI
NCB-250/150H	14,000	210,000			8.4 (31.8)	1	

		Specifications				
	Item	NCB-190/060H NCB-190/080H	NCB-240/110H NCB-240/130H	NCB-250/150H		
Dimensions		17.3" W x 29.3" H x 12.8" D				
Boiler weight	Empty	87 lbs (40 kg) 96 lbs (44 kg)				
bollet weight	With water	93 lbs (42 kg)	102 lbs (46 kg)			
Installation typ	е	Indoor wall-hung				
Venting type		Forced draft direct	vent			
Ignition		Electronic ignition				
Natural gas su	pply pressure (from source)	3.5" to 10.5" WC				
Propane gas si	upply pressure (from source)	8.0" to 13.5" WC				
Natural gas ma	anifold pressure	-0.01" WC to -0.31" WC	-0.06" WC to -0.24" WC	-0.06" WC to -0.26" WC		
Propane gas m	nanifold pressure	-0.04" WC to -0.33" WC	-0.06" WC to -0.26" WC	-0.06" WC to -0.28" WC		
Gas connection	n size	3/4" NPT				
Dower aupply	Main supply	120V AC, 60Hz				
Power supply	Maximum power consumption	Up to 15 amperes				
Materials	Casing	Cold-rolled carbon steel				
ivialeriais	Heat exchangers	Stainless steel				
Exhaust		2" or 3" PVC, CPVC, approved polypropylene 2" or 3" special gas vent type BH (Class III, A/B/C) 2" or 3" stainless steel				
Venting	Intake	2" or 3" PVC, CPVC, polypropylene 2" or 3" special gas vent type BH (Class III, A/B/C) 2" or 3" stainless steel				
	Vent clearance	0" to combustibles				
Safety devices		temperature high li	gnition operation det imit switch, exhaust pressure sensor, bu on detector	temperature high		

Navien reserves the right to change specifications at any time without prior notice.

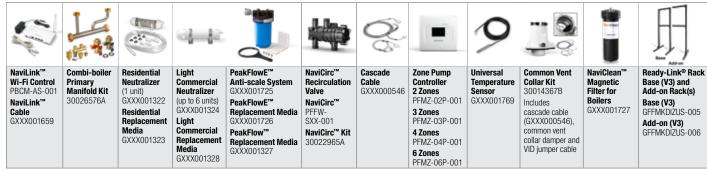
Please refer to www.NavienInc.com to verify you have the most current information.

DHW	DHW Flow Rates GPM (L/m)					
Temp Rise °F (°C)	NCB-190/060H NCB-190/080H	NCB-240/110H NCB-240/130H	NCB-250/150H			
35 (19)	8.2 (31.1)	10.4 (39.5)	10.8 (40.9)			
40 (22)	7.2 (27.3)	9.0 (34.1)	9.5 (35.8)			
45 (25)	6.4 (24.2)	7.9 (30.0)	8.4 (31.8)			
50 (28)	5.8 (21.8)	7.2 (27.3)	7.6 (28.6)			
55 (31)	5.2 (19.8)	6.6 (25.0)	6.9 (26.0)			
60 (33)	4.8 (18.2)	6.0 (22.7)	6.3 (23.8)			
67 (37)	4.3 (16.3)	5.4 (20.4)	5.6 (21.4)			
70 (39)	4.1 (15.6)	5.1 (19.3)	5.4 (20.4)			
77 (43)	3.7 (14.2)	4.7 (17.8)	4.9 (18.6)			
80 (44)	3.6 (13.6)	4.5 (17.0)	4.7 (17.9)			
85 (47)	3.4 (12.8)	4.2 (15.9)	4.4 (16.8)			
90 (50)	3.2 (12.1)	4.0 (15.1)	4.2 (15.9)			
100 (56)	2.9 (10.9)	3.6 (13.6)	3.8 (14.3)			

Model Transition						
Discontinued NCB-E	New NCB-H					
NCB-150E	NCB-190/060H					
DHW: 12,000-120,000 BTU/H	DHW: 10,700-160,000 BTU/H					
HTG: 60 MBH	HTG: 60 MBH					
NCB-180E	NCB-190/080H					
DHW: 14,000-150,000 BTU/H	DHW: 10,700-160,000 BTU/H					
HTG: 80 MBH	HTG: 80 MBH					
NCB-210E	NCB-240/110H					
DHW: 18,000-180,000 BTU/H	DHW: 13,300-199,900 BTU/H					
HTG: 100 MBH	HTG: 110 MBH					
NCB-240E	NCB-240/130H					
DHW: 18,000-199,900 BTU/H	DHW: 13,300-199,900 BTU/H					
HTG: 120 MBH	HTG: 130 MBH					

NCB-250/150H DHW: 14,000-210,000 BTU/H HTG: 150 MBH

Accessories















Navien Inc., 20 Goodyear, Irvine, CA 92618 800-519-8794 Navieninc.com



H E LEADER I N C O N D E N SING Т ECHNOLOGY

NCBH-QF001-2105 ©2021 Navien Inc.

² Based on U.S. Department of Energy (DOE) test procedures.